

## BASF offers a wide range of material solutions for the charging infrastructure

Mobile charging systems

Wallboxes

Public charging stations









## BASF offers a wide range of material solutions for the charging infrastructure

Mobile charging systems

Wallboxes

Public charging stations

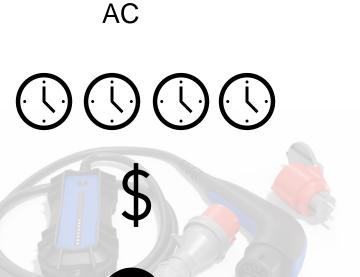
Power

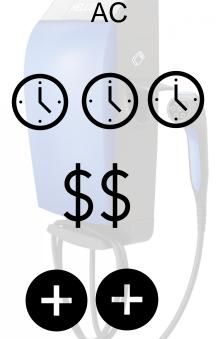
Charging time

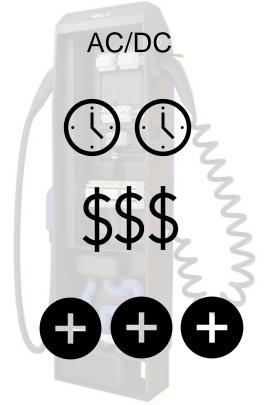
Installation costs

Complexity

AC: Alternate Current DC: Direct Current









## **Topics**


- 1. Overview powertrain landscape & charging systems
- 2. Charging components and requirements
- 3. Does charging end at the car?



## **Charging components** and requirements







## Wallbox - Overview

Display

Breakers, switches and safety components

Cover



**Charging Cable** 



**Loading Gun** 



## Wallbox – Cover Ultramid® Deep Gloss

Cover

### **Ultramid® Deep Gloss**

- High-gloss inserts & design elements (different colors)
- Surface textures possible
- ► Excellent scratch resistance
- ► High chemical and good UV resistance







## Wallbox – Cover Ultramid® Deep Gloss

Cover

### **Ultramid® Deep Gloss**

- ► High-gloss (different colors)
- ► Surface textures possible
- Excellent scratch resistance
- ► High chemical and good UV resistance









## Wallbox – Display Ultramid<sup>®</sup> Vision

## Display

#### Ultramid® Vision

- ► First semi-transparent PA6 grade
- ► High scratch resistance
- Good chemical resistance
- ► UL94 V2 and UL 746C compliant

#### Ultrason® E2010

- Transparent material
- ► UL94 V0
- Excellent temperature resistance





## Wallbox – Display Ultramid® & Ultrason®

## Display

#### Ultramid® Vision

- ► First semi-transparent PA6 grade
- ► High scratch resistance
- Chemical/stress cracking resistance
- ► UL94 V2 and UL 746C compliant

#### Ultrason® E2010

- ▶ Transparent material
- **UL94 V0**
- Excellent temperature resistance





#### Material

Ultramid® Vision

Transparent PA12 copolymer

Polyether sulfone

Polycarbonate

Copolyester

SAN

Polypropylene with clarifier

No scratch mark



No scratch mark



Visible scratch mark (approx. 0.25 µm)

Highly visible scratch mark (approx. 1 µm)

Barely visible scratch mark (approx. 0.2 µm)

Highly visible scratch mark (approx. 0.3 µm)

Highly visible scratch mark (approx. 0.5 μm)



## Wallbox – Display Ultramid<sup>®</sup> & Ultrason<sup>®</sup>

## Display

#### Ultramid® Vision

- ► First semi-transparent PA6 grade
- ► High scratch resistance
- Good chemical resistance
- ► UL94 V2 and UL 746C compliant

#### Ultrason® E2010

- ▶ Transparent material
- ▶ UL94 V0
- Excellent temperature resistance



Test	0.4 mm	0.75 mm	1.5 mm	3 mm
UL94	НВ	V2	V2	V2
HWI	0	0	0	0
HAI	0	0	0	0
GWFI (°C)	960	960	960	960
GWIT (°C)	960	930	900	750
CTI (V)				550 (500)

**UL746C:** Materials with HB or V2 rating and HWI/HAI <2 can be used in applications requiring V0 rating!



HWI: Hot Wire Ignition HAI: Hot Arc Ignition



## Wallbox – Housing Ultramid<sup>®</sup> & Ultradur<sup>®</sup>

#### Ultramid® B3UG4

- ► UL94 V2 and UL746C compliant
- ► High mechanical strength
- Good processability
- Based on non-halogenated flame retardant additives

### Ultradur® B4300 G6

- ► UL94 HB
- ► High mechanical strength
- Good processability





## Wallbox – Housing Ultramid<sup>®</sup> & Ultradur<sup>®</sup>

#### Ultramid® B3UG4

- ► UL94 V2 and UL746C compliant
- ► High mechanical strength
- Good processability
- Based on non-halogenated flame retardant additives

#### Ultradur® B4300 G6

- ► UL94 HB
- ► High mechanical strength
- Good processability



Flammability	Value	Testing method	
Flammability class - UL		UL94	
0.71 mm, BK	V2	IEC 60695-11-10, -20	
1.5 mm, BK	V2		
3.0 mm, BK	V2		
Electrical properties	Value	Testing method	
Hot-w ire ignition (HWI)		UL746A	
0.71 mm	PLC 3		
1.5 mm	PLC 2		
3.0 mm	PLC 1		
High amp arc ignition (HAI)		UL746A	
0.71 mm	PLC 0		
1.5 mm	PLC 0		
3.0 mm	PLC 0		



Wallbox – Mounting bracket **Ultramid®** 

#### Ultramid® B3GK24

- ► UL94 HB
- ► GWFI > 650°C
- Reduced warpage
- Good processability

#### Ultramid® B3U50G6

- ► UL94 V0
- Based on non-halogenated flame retardant additives
- Suitable for unattended household appliances (IEC 60335)



GWFI:

Glow Wire Flammability Index



## Wallbox – Mounting bracket

## **Ultramid®**

#### Ultramid® B3GK24

### Ultramid® B3U50G6

- ► UL94 V0
- Based on non-halogenated flame retardant additives
- Suitable for unattended household appliances (IEC 60335)

	Flam m ability	Value	Testing method	
	Flammability class - UL			
	0.40 mm, ALL	HB	UL94	
ĺ	0.75 mm, ALL	V0	UL94 IEC 60695-11-10, -20	
	1.5 mm, ALL	V0,5VA	UL94 IEC 60695-11-10, -20	
	3.0 mm, ALL	V0,5VA	UL94 IEC 60695-11-10, -20	
	0.40 mm, ALL	HB75	IEC 60695-11-10, -20	

Thermal properties	Value	Testing method
RTI Elec		UL746B
0.40 mm	140 °C	
0.75 mm	150 °C	
1.5 mm	150 °C	
3.0 mm	150 °C	
RTI Imp		UL746B
0.40 mm	105 °C	
0.75 mm	115 °C	
1.5 mm	115 °C	
3.0 mm	115 °C	







## Wallbox – Loading gun Ultramid<sup>®</sup> & Elastollan<sup>®</sup>











## Wallbox – Loading gun Ultramid® & Elastollan®

#### Contact carrier – Ultramid® B3U42G6

- ► UL94 V0
- Based on non-halogenated flame retardant additives
- **CTI 600**

### Housing – Ultramid<sup>®</sup> B3SR03

- High chemical resistance
- ► UL94 V2 UL f1 approved
- ► High toughness



## Haptic element – Elastollan® 1185

- Good adhesion to PA Housing
- Good chemical resistance
- UV resistance

**Loading Gun** 



## Wallbox – Loading gun Ultramid<sup>®</sup> & Elastollan<sup>®</sup>









## Wallbox – Breakers, switches and safety components



## Breakers, switches and safety components

Materials with UL, IEC, CCC, CSA approvals			
Ultramid® B3UG4	UL94 V2 (0.71 mm)		
Ultramid® B3U42G6	UL94 V0 (0.8 mm)		
Ultramid® C3U	UL94 V0 (0.4 mm)		
Ultramid® A3UG5	UL94 V0 (0.75 mm)		
Ultramid® B3U30G6	UL94 V2 (0.75 mm)		

Breakers, switches and safety components



## **Charging components** and requirements









## **Public charging station - Overview**

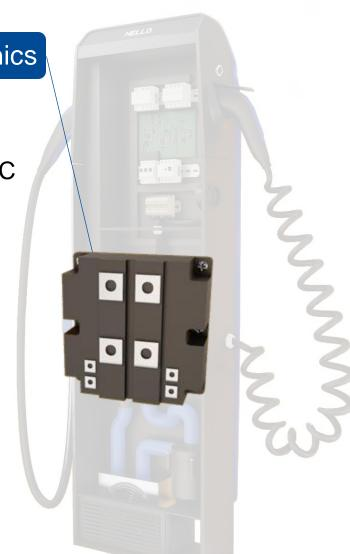


## **Public charging station - Power electronics**

### **Power Electronics**

### **Key requirements**

- ► Electric insulation of high AC and DC voltages
- Excellent insulation performance for tight contact arrays
- ► High CTI and RTI
- Constant dielectric strength



- Very few free ions, to avoid electrical corrosion under DC currents
- Long term thermal resistance
- ➤ Thermal conductivity if risk of hot spots exists




## **Topics**

- 1. Overview powertrain landscape & charging systems
- 2. Charging components and requirements
- 3. Does charging end at the car?



## **Charging inlet**



## **Charging inlet**

## **Key requirements**

- ► High mechanical strength
- ▶ UV resistance
- ► High CTI
- ▶ Dielectric strength



#### Ultramid® B3EG6 black

► UL94 HB

### Ultramid® B3U30G6 black


▶ UL94 V2

### Ultradur® B4450G5 black

► UL94 V0



## High voltage connections for power distribution





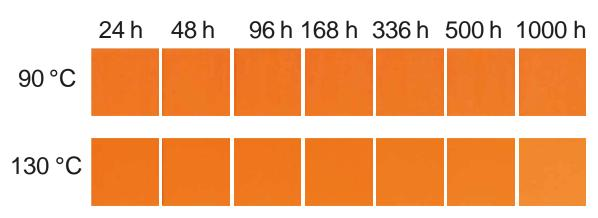
## **High voltage connectors**

### Ultradur® and Ultramid®


- ► UL94 HB and V0
- ► High mechanical strength
- ► High CTI
- Hydrolysis resistance
- Good processability
- Durable orange color



#### Ultradur® B4331G6 HR OR55092 - PBT-I-GF30



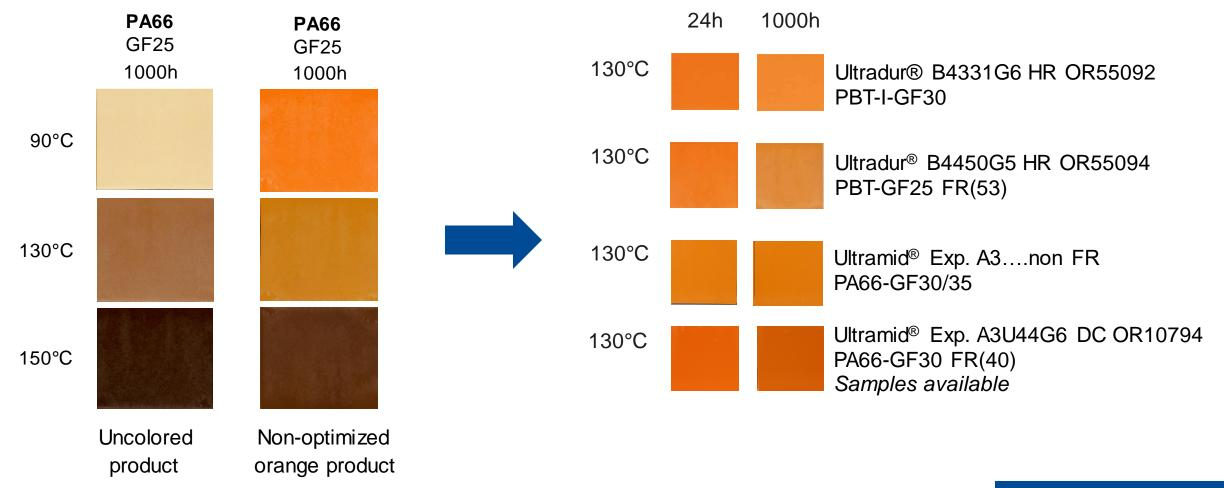
### **Ultradur® B4450G5 HR OR55094 – PBT-GF25 FR(53)**





## **Durable orange-colored products**

### **Existing materials and new developments**





## **Summary and outlook**

- ► Electrification will influence the whole market
- Charging infrastructure is key to support the transformation in eMobility
- ► BASF offers the right material to fulfill design aspects and chemical resistance

  Click to add text
- A broad non-flame retardant and flame retardant portfolio is available (UL-Listing for relevant products)
- ▶ DC fast charging systems build new challenges regarding electrical corrosion and deposits
- ➤ To distribute the power in the car, products in longlasting orange are needed and different polymer types will be available





## **Contacts**



**Andreas Nixdorf Group Leader Engineering Plastics** Technical Development Industrial andreas.nixdorf@basf.com



**Patrick Frey** Segment Manager E&E **Industrial Marketing** patrick.frey@basf.com



### **Product disclaimer**

- ➤ The information and data given here are based on our current knowledge and experience. This does not relieve the purchaser of our products from incoming inspection. The information and data do not describe the suitability of the product for a specific application. Composition and durability statements as well as any other statements are not to be considered as a warranty.
- ➤ The values contained herein are based on analysis/testing of laboratory test specimens and represent data that fall within the normal range of properties for natural materials, unless stated otherwise. Colorants and additives may alter properties.
- ➤ This information is provided as a service for comparative purposes only and in no way constitutes any product specification or the like. For component design the data contained herein are applicable as guideline only.



# 

We create chemistry